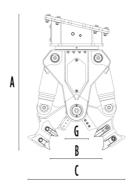
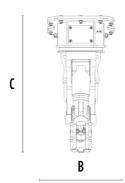
DEMOLITION PULVERIZER

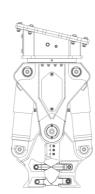
MB-PT650













SPECIFICATIONS

Recommended excavator	ton	6,5 - 13
Recommended backhoe loader	ton	6 - 10*
Main frame weight	ton	0.49
Ø Maximum Rebar	mm	35
Speed/Min. (minimum - maximum)	rpm	20 - 25
Rotation	Degree	360°
Oil pressure (rotation)	bar	160 - 200
Oil flow rate (rotation)	/min	25 - 35
Oil pressure (opening – closing)	bar	200 - 350
Oil flow rate (opening – closing)	I/min	70 - 100
Size A	mm	1425
Size B	mm	560
Size C	mm	1050
Size D	mm	220
Size E	mm	710
Size G	mm	247
Size H	mm	1540

^{*} Only compatible with the posterior boom of a Backhoe.

JAW KIT

KIT	WEIGHT
Crusher Kit	0.18 ton
Pulverizer Kit	0.195 ton
Shear Kit	0.18 ton

OPTIONAL ACCESSORIES

12 V Electrical Kit (for 2 hose functionality) 24 Month Warranty

APPLICATION AREAS

